

Scholarships Made Simple

scholartree.ca

1

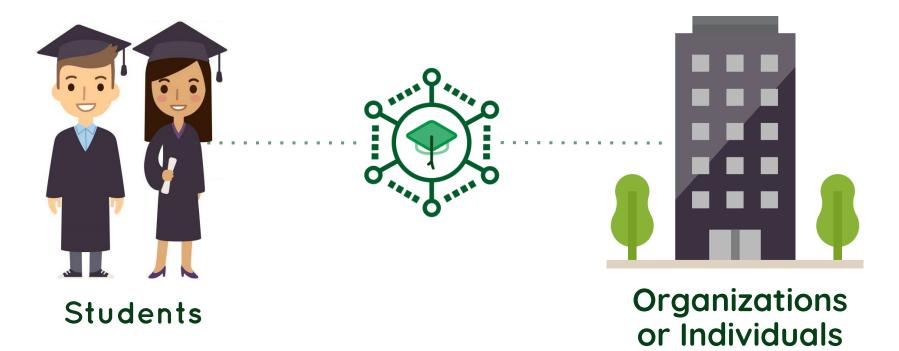
Why We Started ScholarTree

Average Canadian student debt <u>exceeds \$28K</u>

Tuition has increased by over 90 percent in the last 10 years

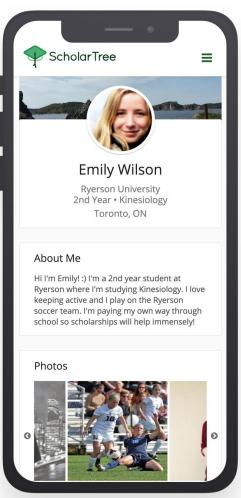


What is ScholarTree?

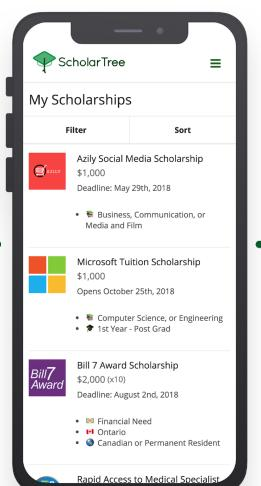


Students

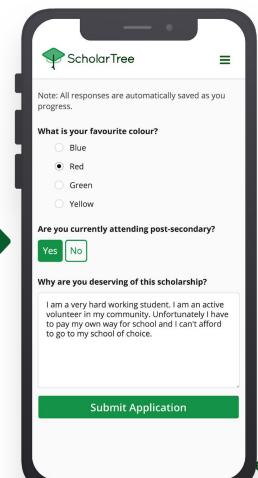
Build Profile



Get Matched



Apply!



Is Applying Worth It?

Example:

- Scholarship worth \$2000
- Takes 4 hours of work to apply
- \$500 per hour



Where to Find Scholarships



School Internal Scholarships

- School Entrance Awards Guaranteed vs non-guaranteed
 - Guaranteed you get the money right away
 - Non-guaranteed you get a portion of the money right away and the remainder if you keep up your grade average
- Application required these are awards that have a supplemental application
 - Low number of applicants
 - Multiple locations on the school's website to look
 - All on you, no one will tell you about these
 - These are the largest source of scholarships that go unawarded

Scholarship Search Engines

ScholarTree

Scholarship Canada



Google

 (activity/interest/sport) + (geographic location) + (scholarship)

- Google Alerts
 - Scholarship high school Canada
 - Scholarship university Canada
 - Scholarship high school (name of your city)
 - Scholarship high school (name of your province)



Other Scholarship Sources

- Guidance office / School Board Website
- Employers
- Community Groups
- Social Media
 - Try searching on social media similar to you would on Google



DIY Scholarship

- Local Businesses, Organizations, Charities etc.
- If you can convince a local organization to offer a scholarship you are the most likely to win that scholarship
- Bonus you will be helping future students by increasing the amount of scholarships available to them



Scholarship Tips

Create a schedule and stick to it

Research who is offering the scholarship

Reference letter

• Give them enough time and let them know the deadline



Scholarship Tips Cont.

- Essay
 - Be sure to answer the question they are asking
 - Feelings use descriptive language that coveys emotion
 - Review and edit no spelling or grammar errors
 - Have someone else edit parent, friend, teacher
 - Reuse your essay
 - Many scholarships ask the same or very similar questions
 - Don't start from scratch on every application
 - Reuse and tweak previous applications



Scholarship Tips Cont.

- Contact Info be sure to include your contact info so the provider can let you know if they won or not
- File Formats be sure to only submit the format they requested. If one isn't listed use DOCX or PDF. DO NOT use google doc or .pages
- Word Count don't go over
- Optional Questions no such thing, answer every question on the application
- <u>The 6 Most Common Mistakes When Applying to</u> <u>Scholarships Blog</u>

